

Formal Analysis of SPDM: Security Protocol and Data Model version 1.2

Cas Cremers, Alexander Dax, and Aurora Naska, CISPA Helmholtz Center for Information Security

https://www.usenix.org/conference/usenixsecurity23/presentation/cremers-spdm

This paper is included in the Proceedings of the 32nd USENIX Security Symposium.

August 9-11, 2023 • Anaheim, CA, USA

978-1-939133-37-3



Formal Analysis of SPDM: Security Protocol and Data Model version 1.2

Cas Cremers
CISPA Helmholtz Center
for Information Security

Alexander Dax CISPA Helmholtz Center for Information Security

Aurora Naska CISPA Helmholtz Center for Information Security

Abstract

DMTF is a standards organization by major industry players in IT infrastructure including AMD, Alibaba, Broadcom, Cisco, Dell, Google, Huawei, IBM, Intel, Lenovo, and NVIDIA, which aims to enable interoperability, e.g., including cloud, virtualization, network, servers and storage. It is currently standardizing a security protocol called SPDM, which aims to secure communication over the wire and to enable device attestation, notably also explicitly catering for communicating hardware components.

The SPDM protocol inherits requirements and design ideas from IETF's TLS 1.3. However, its state machines and transcript handling are substantially different and more complex. While architecture, specification, and open-source libraries of the current versions of SPDM are publicly available, these include no significant security analysis of any kind.

In this work we develop the first formal models of the three modes of the SPDM protocol version 1.2.1, and formally analyze their main security properties.

1 Introduction

The Distributed Management Task Force (DMTF) [24] is an industry standards organization for IT infrastructures (notably cloud, virtualization, network, servers and storage) whose board and members include AMD, Alibaba, Broadcom, Cisco, Dell, Google, Huawei, IBM, Intel, Lenovo, NVIDIA, Verizon, and VMware. One of its main goals is to provide common solutions that enable products in this domain to interoperate.

One of DMTF's most recent standards is the Security Protocol and Data Model (SPDM) security protocol for the broad device community, aiming to provide end-to-end trust for infrastructure including chip-to-chip, channels between components, and for various server platforms [47]. Many other standards groups have adopted SPDM, including Compute Express Link (CXL) [21], Peripheral Component Interconnect (PCI) [46], Mobile Industry Processor Interface (MIPI) [43], and the Trusted Computing Group (TCG) [49].

The current version, SPDM version 1.2.1 [25,26], has two main goals: securing communication over the wire, and device attestation. With respect to securing communication over the wire, SPDM shares many high-level requirements with IETF's TLS 1.3 [48] and DTLS, including cipher suite and version negotiation, unilateral and mutual authentication based on certificates or preshared keys, and confidentiality based on key exchange and key update. In the context of SPDM, device attestation essentially amounts to support for a generic challenge-response mechanism, which can then be instantiated by specific stakeholders as required.

In its specification, SPDM is typically presented using an abstracted message sequence chart that suggests that it is essentially a single flow with six back-and-forth rounds, some of which are optional. However, the actual state machines defined by the standard are much more complex, and allow various types of loops, negotiations, optional flows, session resets, and delayed authentication processes. Furthermore, it uses message transcripts in a non-standard way, by using several different filtered transcripts. As a consequence, the complexity of its state machines exceeds even those of TLS 1.3.

In terms of security analysis, the only information that is available is in the white paper [25, p. 13–15], which includes a three-page "threat model" section. It describes a STRIDE analysis and lists mitigations such as "To prevent attacks, use one or more of these strategies as supported by the endpoint components: Stronger authentication schemes; Versions; Cryptographic algorithms".

Given the industry support behind this protocol, and its potential use across backend device vendors, this type of analysis may appear very limited compared to the successful approach used by IETF for TLS 1.3, which expressly invited interaction between design and formal analysis [45] and caught several potential flaws early in the design process.

In this work, we set out to provide a first formal analysis of the three handshake modes of the Security Protocol and Data Model (SPDM) protocol, and in particular focus on the current version 1.2.1 [26]. As we will show later, this is extremely challenging for a number of reasons: (i) While the

protocol borrows heavily from TLS 1.3's design decisions, its main state machines and transcript handling are substantially different from, and more complex than, TLS 1.3. Notably, this means that the substantial analysis effort performed for TLS 1.3, e.g. [1,5–8,10,11,18,19,22,23,27–30,34,35,38–40], provides absolutely no security guarantees for SPDM. Thus, all analysis has to be performed from scratch. (ii) The SPDM specification provides only very informal security goals and a high-level STRIDE analysis. (iii) A complete detailed modeling of the combination of complex transcripts and loops seems to stretch the limits of current protocol analysis tools.

Our main contributions are as follows:

- We construct the first formal models of the SPDM protocol, using the current version 1.2.1 as the reference point.
- We formally analyze our models using the TAMARIN prover [42], proving several of its core properties under specific threat models. Our models include device initialization, the four phases of the protocol, its three modes of key exchange and session setup, and the optional requests performed outside a secure session. Our results are the first substantial security analysis results for the SPDM protocol.
- · Our formal modeling and analysis leads to several suggestions for next versions of the standard, as well as potential design pitfalls.

We provide all our annotated models for reproducibility, inspection, and extension at [16].

Paper Organization This paper is organized as follows: In Section 2 we describe the main components of the SPDM protocol, and give an overview of the tool used for the formal analysis, the TAMARIN prover. In Section 3 we outline our formal models of SPDM and our design choices. Then, we formalize the security properties and show the results of our analysis in Section 4. Next, we discuss wider observations in Section 5, and conclude in Section 6. Finally, we provide details of the protocol's transcripts in Appendix A.

Further Related Work As stated previously, while the related TLS 1.3 protocol has been extensively investigated [1,5– 8, 10, 11, 18, 19, 22, 23, 27–30, 34, 35, 38–40], there currently is no meaningful security analysis of the SPDM protocol available beyond a three-page STRIDE analysis [25, p. 14]. In comparison to TLS 1.3 [48], SPDM has very different state machines and transcript handing, which in turn make previous analysis of TLS 1.3 not transferable to SPDM. In particular, SPDM heavily uses transcripts to sign and verify the current protocol run, and derive HMAC keys, in addition to the handshake key derivation like in TLS 1.3. In addition, the looping behaviors of SPDM, where one party can spawn multiple parallel sessions and still go back the protocol steps to exchange

certificates, required completely new models without reusing any parts, structure, or lemmas of the TLS models.

With respect to tool choice, we use the TAMARIN prover [42] to model and prove properties of SPDM, because it had been successfully used to verify case studies for similarly complex protocols like EMV [4], TLS 1.3 [18, 19], 5G [3, 17], and WPA2 [20]. The only tool that might be applicable to achieve similar results would be ProVerif. We expect ProVerif to similarly struggle with the composition of the larger components based on the timelines of the TLS 1.3 analyses in Tamarin and ProVerif, and with similar amounts of manual effort. It is unclear how to predict the performance of these tools on specific large models without going through the full effort of modeling them. To the best of our knowledge, no other automated protocol analysis tools have been applied to protocols of similar complexity.

A blocking factor in the scalability of protocol analysis is a lack of composition results that apply to fine-grained models of real-world protocols. Some later compositionality results in symbolic setting include [13] (which does not apply to SPDM or TLS since their sub-protocols share primitives, such as HMAC) and [31] (targets a different composition problem, and was proven only for more restrictive models than ours), and [32] (whose preconditions are not met by SPDM, and holds for similarly restricted models).

In [50], the authors consider what changes need to be made to the SPDM protocol to use post-quantum secure primitives. This largely involves selecting post-quantum secure versions of underlying primitives, except for the key exchange. Because SPDM's key exchange is based on Diffie-Hellman, for which currently no practical post-quantum secure drop-in replacement is known, the authors propose a new key exchange for SPDM based on a Key-Encapsulation Mechanism (KEM). They note that their key exchange design is similar to a KEMbased key exchange proposed for TLS 1.3, and leave security analysis to future work.

Background

In this section we provide background on the SPDM protocol in Section 2.1 and on the protocol analysis tool (the TAMARIN prover) in Section 2.2.

Background on SPDM

Security Protocol and Data Model (SPDM) is a two-party protocol between a Requester that initiates the conversation and the Responder. SPDM aims to achieve two major security goals: device attestation and authenticated, secure communication. Enabling device attestation is explained in presentations as "the ability to attest various aspects of a device (Responder) such as firmware integrity and device identity" to a Requester. The second goal is similar to TLS's security goals: establishing an authenticated, secure channel to exchange data between two parties over the wire.

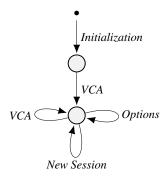
The protocol can be viewed as a composition of four phases: the *Device Initialization* phase, the *Version-Capabilities-Algorithms (VCA)* phase, then a phase we refer to as the *Options* phase, and finally the *Session* phase.

- (i) **Device Initialization phase** The Device Initialization phase is performed outside of the protocol and initializes devices with their cryptographic capabilities and the initial protocol implementation.
- (ii) **VCA phase** The Version-Capabilities-Algorithms phase serves to initiate the protocol and negotiate ciphersuites and protocol versions between participants.
- (iii) **Options phase** The Options phase enables the parties to perform *unilateral Responder authentication* and attest aspects of the Responder device through so-called *measurements*, the mutable configurations of the Responder's device. As these requests depend on device initialization outside of the protocol and the goals of the Requester, we call this part of the protocol *options phase*. The Requester can skip directly to the session phase, by sending a key exchange request after the VCA.
- (iv) Session phase The Session phase establishes a secure and/or authenticated communication session between the parties to exchange application data. The phase is constructed from three sub-phases, the handshake, the application data, and the key update. During the handshake, the parties derive the session key using a key exchange based on Diffie-Hellman or preshared symmetric keys. By default the key exchange provides unilateral authentication of the Responder, and to elevate the connection to mutual authentication, the Responder needs to explicitly request it. During the application data sub-phase, the parties exchange data encrypted using an authenticated encryption with associated data (AEAD) scheme as specified in the architecture whitepaper [25]. In addition, the standard specifies that the parties shall regularly run a key update mechanism.

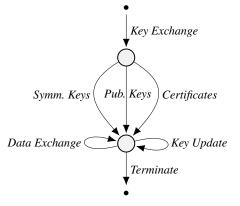
In Figure 1 we show an overview of the four phases of SPDM and the sub-phases of each new session. We will now give a more in-depth description of the SPDM processes.

Device Initialization Before the start of the protocol, parties receive their initial protocol code and cryptographic material during the *device initialization*. This initial setup should be performed in a secure and trusted environment, e.g., at the device manufacturer.

The general setup includes: a unique device identifier, the SPDM protocol implementation itself, and information on supported protocol versions, relevant capabilities, and cryptographic algorithms. For the protocol version, DMTF addition-



(a) High-level view of the four phases of SPDM's main process: *Device Initialization*, VCA phase, *Options* phase, and creation of *New Sessions*.



(b) High-level view of the sub-phases of each New Session.

Figure 1: High-level views of SPDM's protocol flow: (a) connections of the different main phases, and (b) interaction between sub-phases of the session phase. Note that multiple sessions can be spawned concurrently for each SPDM run.

ally defines which *request* and *response codes* are required to be implemented. Request and response codes define format and type of the sent messages during the protocol and are listed in [26, p. 33–36]. Additionally, the initialization should at least include one of the following:

- (i) preshared symmetric keys with another device (possibly multiple),
- (ii) preshared public keys with another device, or
- (iii) a public key pair, certificates over the public key, and a root of trust to verify certificates.

Option (i) and (ii) need to be set up with predetermined communication partners. For both options, there is no fixed upper limit of shared keys. For option (iii), a device can store up to 8 certificates in ASN.1 DER-encoded X.509 v3 format as defined in [14]. The initial one (certificate slot 0), however, should only be set or altered in a secure and trusted environment. For the other 7 slots, SPDM offers means to retrieve a certificate signing request [44] from a Responder, and set the certificate remotely using GET CSR

and SET CERTIFICATE. While the specification states that SET_CERTIFICATE should only be issued in a secure session, there is no detailed information on what that entails.

Additionally, during the initialization vendors can define and implement their own request and response, which is allowed through the optional "vendor defined functionality".

VCA and Connection Establishment In the VCA phase, the parties exchange protocol versions, discover their partner's capabilities, and the supported algorithms. To bootstrap the protocol, the Requester sends the initial version request to learn which versions the Responder supports. After receiving the response, the Requester decides on the version for this protocol run. According to the specification, this should be the highest version that is supported by both parties.

Each party has a set of capabilities, which define the supported operations of the SPDM specifications, for instance, if a party supports certificates, it sets and sends the CERT_CAP flag. After exchanging capabilities, both parties store the common subset of the exchanged capabilities.

Finally, the parties exchange the algorithms that they support: concretely, this is a list of supported cryptographic algorithms, like signature or encryption schemes. Intuitively, the strongest available cryptographic algorithms should be chosen, but the standard does not prescribe a selection mechanism.

During the VCA phase, the parties also maintain a transcript of their conversation, i.e., all received and sent messages, see Appendix A for more details.

Device attestation through Measurements In practice, the attestation mechanism boils down to a challenge-response mechanism that is optionally authenticated: the requester can ask the responder for so-called measurements, sending a nonce along with the measurement request; the responder responds with a bitstring that represents the measurement or a set of measurements. The response is not specified in SPDM, but envisioned to be, e.g., some hash of the device state, certain software versions or any other user- or manufacturerdefined function.

In both public key settings, these measurements can optionally be authenticated by using digital signatures, if this capability is supported by the communicating parties. In the case of preshared symmetric keys, it is not possible to request measurements explicitly at this point, but they can be part of the PSK exchange later on.

Runtime Responder Authentication When establishing a connection using non-preshared keys for the first time, the parties do not have cryptographic information about each other to perform authentication mechanisms. To this end, SPDM allows the Requester to obtain a public key and certificate

from their partner, i.e., option (iii) of device initialization, to be used in the protocol run.

The Requester can then challenge the Responders knowledge of the private key associated to the certificate by requesting a signature of the communication transcript and a random Requester chosen nonce. Details on the transcript computation can be found in [26], line 355.

Additionally, if the certificate was stored already in a previous session, the Requester can instead request a digest of the Responder's certificate for comparison (GET_DIGESTS). The specification recommends to perform unilateral Responder authentication using CHALLENGE at least once before performing device attestation through measurements.

Key Exchange Parties that support digital signatures and public key cryptography can start a Diffie-Hellman based key exchange to derive the session secret. During this phase, they also authenticate each other either by a) using preshared public keys, b) stored certificates, e.g. from a previous protocol run, or c) explicitly requesting their partner's certificates. Figure 2 shows how the key exchange between Requester and Responder is executed in the latter case.

To start the session phase, the Requester generates an ephemeral public key pair, a session id, and a random nonce and sends them with a key exchange request to the Responder. Symmetrically, the Responder also generates its own ephemeral key pair, session id, and random nonce and sends them in the reply with a signature and a message authentication code (MAC) of the transcript so far. A transcript is the concatenation of all exchanged messages in a specific order. For details on how the transcripts and the MAC's keys (also called *finished keys*) are constructed, we refer to Figure 5.

Note that the Responder needs to indicate if they wish to mutually authenticate the Requester by sending a flag in their reply. At the end of the protocol, they derive session keys and enter the application data exchange phase.

PSK Key Exchange The preshared key exchange (PSK) is intended for parties that have been provisioned a preshared symmetric key, and want to bootstrap secure and authenticated data exchange. To this end, the handshake serves to verify and prove knowledge of the shared key, thus implicitly authenticating themselves, and derive a unique session secret.

The Requester shows its intent to start the key exchange by sending the PSK_EXCHANGE request with a 32-bit random nonce or counter. From the specifications, if the parties have multiple preshared secrets, the request includes the slot ID of the intended key. Upon processing this message, the Responder can decide to either contribute in the session key derivation with their own nonce or immediately derive the session key and enter the data exchange phase. In the latter case, the parties can skip the finish messages.

However, when the Responder replies with their own nonce, they also authenticate the transcript of the protocol so far. At this point, all subsequent messages (*including the PSK_EXCHANGE_RSP*) until the end of the protocol need to be encrypted using the handshake secret as stated in [26], line 478. When completing the key exchange finish, the parties derive the session keys from the transcript and the initial shared secret (see Figure 5).

Mutual Authentication Explicit mutual authentication needs to be requested by the Responder when the parties are initialized with certificates and preshared public keys, by sending a flag, *MutAuthRequested*, in their key exchange reply. Depending on this flag's value, they can trigger the authentication mechanism with encapsulated flow or directly skip to the finish. The latter is desirable when they have already obtained the certificate from another protocol run or the parties have preshared public keys.

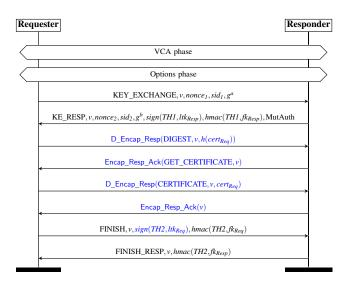


Figure 2: Key Exchange with Mutual Authentication in the optimized encapsulation flow. In the *FINISH* message, if Mutual Authentication is requested (MutAuth), the Responder can request digests and certificates for the Requester's public key using encapsulated messages. Additionally, the Requester does sign the transcript TH2 (which is marked in blue.) If the Responder already has the certificate of the Requester from another protocol run, they can skip directly to *FINISH*.

During a specific protocol run, the Requester role always has the initiative while the Responder role should only respond. However, this is not always desired: to ensure certain security goals, for instance, mutual authentication, the Responder needs to retrieve their partner's public key, and certificate. The protocol uses dedicated messages for this purpose, e.g., *ENCAPSULATED REQUEST*, and we show an example in-

formation flow of the mutual authentication mechanism in Figure 2.

Key Update When already in the application phase, the parties can update their session secrets instead of starting a new handshake. The update mechanism has two potential ways to update the keys: either the sender updates their own, or all the keys of the session.

To update their own key, the Requester sends a key update request (KEY_UPDATE) and upon acknowledgment forwards their session major secret, msk using a key derivation function HKDF: $msk_{i+1} = HKDF(msk_i, 'upd', '0')$. From this, the new encryption key is derived as $enckey = HMAC(msk_{i+1}, 'key')$. Then, to verify the key update it encrypts a request with the new key. Upon decrypting the message, the Responder deletes the old keys and encrypts the acknowledgment response. At this point the parties exit the key update mechanism and enter the application phase with the updated session major secret and new encryption key.

Note that when the Requester updates all keys, major secrets of both parties will be updated, and the Responder needs to encrypt the verify acknowledgement using their new encryption key. In addition, when the Responder wishes to update the secrets, the same protocol flow will be followed. However, instead of sending a key update request the latter uses the encapsulated messages e.g. $ENCAPSULATED_REQUEST(KEY_UPDATE(...))$.

Threat modeling and mitigations The publicly available SPDM documentation includes one part about threat modeling and mitigations in the architecture whitepaper [25, p. 13–15]. The threat model on page 13 draws the trust boundary between the requester and responder, across the communication channels; yet denotes the channels as "secure request" and "secure response". Pages 14 and 15 contain a STRIDE analysis table; we show an excerpt in the full version [15].

2.2 The Tamarin Prover

We set out to prove formal security guarantees for SPDM using the TAMARIN prover [42]. The TAMARIN prover is a state-of-the-art tool to verify and analyze complex security protocols. It is especially suited for protocols featuring various cryptographic primitives and constructions, like Diffie-Hellman, digital signatures, and symmetric encryption. TAMARIN operates in the symbolic model, where bit strings are abstracted to symbolic terms.

TAMARIN takes as input a model of the protocol, the description of an attacker and the property that we wish to prove. To formally model a protocol, we express its possible transitions using *Multiset Rewriting Rules* (MSR rules). Such a rule is usually written in the form LHS—[Actions] $\rightarrow RHS$, and has three parts: a) a Left-Hand Side (LHS) which checks

and possibly consumes *facts* needed to trigger the transition, b) action facts (Actions), to log an action label that is used to later on reference the transition, and c) a Right-Hand Side (RHS), which produces facts for the final state after the transition. In TAMARIN, facts are used to denote state knowledge, e.g., to represent the current state of a party in a protocol run. TAMARIN has several built-in facts: The In and Out facts model the receiving and sending of messages on the network. The built-in fact Fr models the fresh generation of nonces, which are uniquely instantiated. Additionally, TAMARIN distinguishes between two kinds of facts: linear and persistent facts. While linear facts, like Fr, are consumed by rules, persistent facts, prefixed with a "!", will never be removed from a state. For more intuition, consider the following rule:

The above rule is enabled if a device wants to create a new long-term key. Given a persistent Device fact, a unique long-term key ltk is created and bound to the oid of the device, by the action fact LongTermSecret. The rule creates two additional persistent facts, LTK and PK, adding the long-term key and its corresponding public key to the global state, respectively. With the Out fact, the public key is send out to the network, making it therefore "public".

One can add rules to model the intended attacker, such as "leaking" the secret keys of an honest party to the network. TAMARIN provides a base attacker, informally known as Dolev-Yao, which has complete control over the network and can drop, inject and insert messages. For this, TAMARIN has another built-in fact K, which represents the current knowledge of the attacker/network.

To specify a property we write guarded first-order logic formulas such as:

```
\neg \exists \ oid \ ltk \ i \ j. LongTermSecret(oid, ltk)@i \land \ \mathsf{K}(ltk)@j
```

This is a reachability lemma, and expresses that there should not exist a trace of the model that includes the action fact LongTermSecret over some long-term key ltk at some time point i while the same key is known by the attacker at some other point *j*.

For each lemma, TAMARIN will either provide a proof of the property, an attack trace which falsifies it, or not terminate and timeout. In the latter case, users can use the interactive mode of the tool to debug the model and gain insight on how to guide the prover, for example by introducing additional helper lemmas. In addition to helper lemmas, one can define restrictions, specified as guarded first-order logic formulas, which reduce the search space of TAMARIN during a proof.

For more information we refer the reader to TAMARIN's documentation [2].

Formal Model of SPDM v1.2.1

In this section we describe our formal modeling approach of the SPDM protocol. Because of the size and complexity of the protocol, we split the analysis into four TAMARIN models. This is an inherent limitation of the current scalability of the analysis tools, and as we will see later, our split models already push the boundary of what can be realistically handled by state-of-the-art tools. We tried to reduce the impact of this modularization by identifying naturally distinct cases in the protocol flow, and identified five main components:

- A Device initialization and the VCA phase (Section 3.1),
- B Options phase (Section 3.2),
- C Session handling (Section 3.3),
- D Three different key exchanges (Section 3.4), and
- E Application data exchange and termination (Section 3.5).

We use these components to create four models:

- Device Attestation, includes device initialization, VCA and the options phase (A,B).
- Key Exchange Certificate, includes device initialization, VCA, the key agreement with certificates, and application data (A,C,D1,E).
- Key Exchange Preshared Public Keys, includes device initialization, VCA, the key agreement with public keys, and application data (A,C,D2,E).
- Key Exchange Preshared Symmetric Keys, includes device initialization, VCA, the key agreement with symmetric keys, and application data (A,C,D3,E).

Finally, in Section 3.6, we expand on the threat models considered in our analysis.

3.1 Device Initialization and VCA phase

Each device gets initialized with a unique device identifier. Additionally, each device gets its supported software versions, device capabilities, and cryptographic algorithms. We decided to model them as fixed after initialization since updating, e.g. the capabilities, is not clearly specified as of now. In addition, following the standard we model three ways to initialize cryptographic key material of the device: preshared symmetric keys (PSK), preshared public keys, and public keys with an associated certificate; none or any number of them can be used for initialization. After the initialization the parties negotiate these capabilities during the VCA phase, as shown in the state machines in Figure 3a.

Certificates SPDM specifies using certificates as defined in [14], which implies the need to include a public key infrastructure (PKI) and certificate chains with a root of trust into our analysis. We created an abstract model with a single trusted root certificate authority (CA), which issues certificates directly to the devices. We assume that this keeps the

trust anchor assumption of certificate chains in place while abstracting from all points of failures during the trust delegation. We claim that this abstraction is reasonable, as formally analyzing PKIs and certificate chains lie outside of the scope of this paper. Further, we restrict devices to only have a single slot to store a certificate for each communication partner.

In TAMARIN we created the root CA from a unique public key pair and model it as a persistent fact !RootCA(key, pk(key)). In the same way a device with identifier id is represented by !Device(id,...), where we use ... to omit some details. Now given the initialized device, a fresh long-term key and the root CA, the latter can sign a certificate for the newly generated public key of the device as shown in the following rule:

Notice that to label the honest generation of the public key pair, we use an HonestlyGenerated action fact containing the identifier of the device and the keys. As we will see in Section 4, this helps us to express our security properties.

VCA phase For the VCA phase, we model the established channel of communication (handled by the underlying network protocol in the implementation) using so called thread identifiers *tid*, which are fresh, unique terms. In the following we can see the *GET_VERSION* request generate such an identifier and bootstrap a protocol run:

We restrict the model to only contain a single communication channel (restriction on the Channel fact) per pair of devices at the same time. We then restricted that no messages are allowed to be send using older thread ids (tid.) With this we aim to distinguish one run of the VCA phase from another run between the same parties. Moreover, during a protocol run the Requester should be able to return to the start of the protocol, by issuing a GET_VERSION request and restart the entire conversation. At this point, all sessions and data related to that conversation thread is not accessible anymore, i.e., no further transitions are allowed in the old thread. This is modeled as a restriction in TAMARIN:

```
\forall tid1 tid2 idReq idRes i j . i < j & StartThread(tid1 ,idReq ,idRes )@i & StartThread(tid2 ,idReq ,idRes )@j \Rightarrow \neg (\exists t . j < t \& CurrentThread(tid1 ,idReq ,idRes )@t)
```

As we can see, at the $GET_VERSION$ rule we log an action fact called StartThread with a fresh thread identifier tid for the conversation, and later on every other transition of the protocol we always use the CurrentThread action fact. CurrentThread keeps record of the current thread being executed. The restriction can be read as: whenever an old thread tid_1 is replaced by a new tid_2 , there cannot be any other transition being executed in the old thread tid_1 .

3.2 Options phase

To model this phase, we captured the multiple transitions, namely between certificates, digest, challenge and measurements. In total, our model included 17 rewriting rules. Further, we modeled the transcript needed during the responder authentication procedure using multisets as described for the VCA phase in Section 3.1. For the details on modelling transcripts refer to Section 3.4.

Responder Authentication Runtime Responder authentication encompasses the request codes GET DIGESTS, GET_CERTIFICATE, CHALLENGE, and their respective response codes (see full version [15], Appendix B.) With the restriction of only modelling one certificate slot, we also model that the Requester only stores one certificate of the Responder it communicates with. Hence, when Requester request the digest of the Responders certificate, we model that verification of the digest either succeeds or that the digests do not match. With this, we need to construct a total of 4 rules to exchange a digest: (i) requesting the digest, (ii) responding to the digest, (ii) reaction of Requester if the digest is already stored, and (iv) reaction of Requester if the digest is unknown. In the case that the digests do not match, the honest Requester requests the full certificate of the Responder and verifies it using the root of trust stored in their persistent state.

Measurements The standard offers both signed and non-signed measurement requests. We modeled only measurement requests, for which the Requester requires the measurement response to be signed using the Responder's private signing key. As non-signed measurement requests cannot guarantee any form of authentication, they are irrelevant to our security analysis. Additionally, we needed to model two versions of measurement requests and responses: one for the shared public key setting and one where certificates are used.

3.3 Session phase

Our formal models include the three session sub-phases: the handshake, application data exchange loop with key update, and termination. In Figure 1b we give an overview of the state machines of a session's sub-phases.

While devices only have limited memory, there is no a priori bound on the number of parallel sessions. In our models, we therefore allow for an arbitrary number of parallel sessions, each independent from another and executing different sub-phases of the execution. To capture this, we maintain a main state of the conversation thread and on each session creation we generate a new temporary state for that session's handshake. Specifically, we modeled a rule that given the main state of the Requester, StateReq, generates a fresh session identifier sid and outputs the key exchange state KeyExchangeReq. Respectively, the same transition is possible for the state of the Responder. In the agents' state machines, this transition is represented by the Spawn Session edge. The core of the rule is the following:

```
StateReq(tid, idReq, idRes, v, ..., 'IDLE'), Fr(sid)
\frown CurrentThread(tid,idReq,idRes) \rightarrow
StateReq(tid, idReq, idRes, v, ..., 'IDLE'),
KeyExchangeReq(sid,tid,idReq,idRes,v,...,'START_KE')
```

As a result, parties can share data easily between sessions by accessing the main thread's memory state. This is desirable when data needs to be accessible to all other sessions, such as when a certificate obtained in one session, should be available when creating the next.

Once at the end of the handshake sub-phase, the parties' states transition to the application sub-phase, AppDataKey.

3.4 Handshake sub-phase

Certificates In this model we capture the protocol flow of the key agreement between parties that have been initialized with certificates signed by a certificate authority CA. From the specification we modeled the transitions of the Requester and the Responder to perform the handshake with unilateral and mutual authentication. In the second case, the Responder can either use the encapsulated flow to request for the certificate or use a certificate obtained from a previous session.

To initiate the key exchange the Requester sends a KEY_EXCHANGE message to the Responder in which it includes a new Diffie-Hellman public key and its random values. While sending the message, it updates the transcript by adding the current message, stores the private key and goes in a state of waiting for a response. To encode the transition, we use a multi-set rewriting rule as follows:

```
KeyExchangeReg(sid, tid, ..., 'NULL', tscript, 'START_KE'),
Fr(nonce), Fr(privK), ...
CurrentThread(tid ,idReq ,idRes) ,
     KETranscriptR(tscript) \rightarrow
\int \text{Out}(\langle KEY\_EXCHANGE, nonce, g^{privK}, ... \rangle),
KeyExchangeReq(sid, tid, ..., privK, new_tscript, 'WAIT_RESP')
```

Notice that we label this transition with the action facts CurrentThread and KETranscriptR. The first is used to keep track of the current active thread in the conversation, as we saw previously in Section 3.3, while the second serves for message transcript structure checks, as we will see later.

After receiving the response, the state of the Requester can trigger three possible transitions in our model: a) send a finish request with only unilateral authentication, b) send their certificate using the encapsulated flow to mutually authenticate (see Figure 2), and c) send a finish request with mutual authentication if the certificate was provided in a previous session. In each of these cases, the parties cannot go back the protocol steps or change their choice within the same session. In the end, we model two ways to finish the key exchange, unilateral and mutual authentication, where in the latter the Requester also signs the protocol transcript and certificate digests.

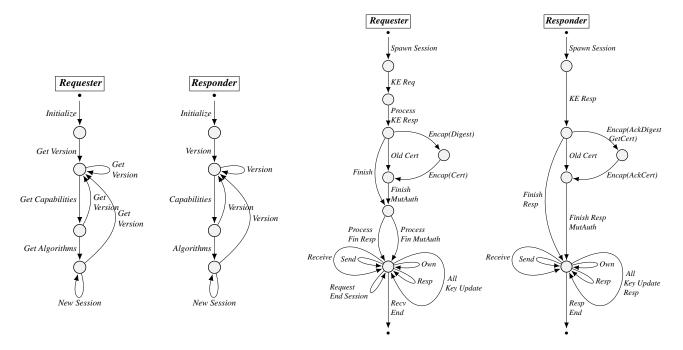
In Figure 3 we give an in-depth description of the Requester and Responder state machines of setting up a session with certificates. To represent the handshake with certificates and mutual authentication we modeled 18 rules in total, in addition to the 13 rules needed for device initialization and VCA phase.

Preshared public keys The key agreement using preshared public keys is a slight variation of our certificate model. Here, the parties do not need to exchange certificates, but rather only verify their partner's knowledge of the keys provisioned to both devices before the start of the protocol. From the certificate model, we made the following two changes: a) removed the encapsulated mutual authentication, and b) used preshared public keys instead of certificates to create signatures of the transcript. In total we needed 8 rules to capture the transitions of the handshake.

Preshared symmetric keys We modeled the two options to perform the handshake of parties who have been provisioned with preshared symmetric keys, namely with both parties contributing on the session secret derivation or only the Requester. The distinction lays on whether the Responder expresses intent to contribute by sending a random nonce in the key exchange response. Concretely in the protocol flow, the Responder either directly enters the application data phase after the key exchange request/response or continue with the finish request/response.

To model the decision of the Responder, we give two distinct rewriting rules that model the possible responses to the handshake start and a finish response. We provide further details in the state machine of the Responder in Figure 4. In total we model the preshared symmetric key agreement with 9 rules.

Transcripts During the protocol run, the parties need to sign and/or authenticate the transcript of the conversation. Transcripts are concatenations of different messages, e.g., in the key exchange it is the concatenation of the following: 1) messages of the VCA phase, 2) hash of Responder's cer-



- (a) Detailed state machines of the *Device Initialization* and *VCA* phase of the Requester and Responder.
- (b) Detailed state machines of the *New Session* sub-phases of the Requester and Responder with Certificates model.

Figure 3: Detailed state machines of the Requester and Responder in the Key Exchange with Certificates model. Each of the labeled edges corresponds to a TAMARIN rule in our model.

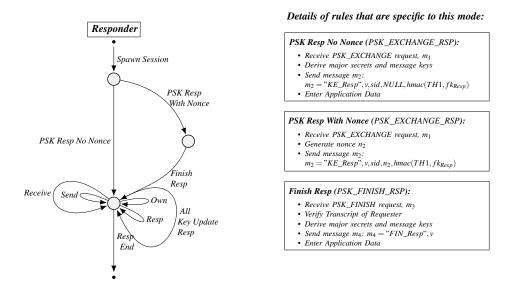


Figure 4: Detailed state machine of the Responder in the Key Exchange with Preshared Symmetric Keys. We give the details of the rules that are specific to this key exchange mode corresponding to the SPDM responses *PSK_EXCHANGE_RSP*, and *PSK_FINISH_RSP*, while omitting the VCA phase, and the details of Application Data sub-phase, shared across models. The state machines of the Requester are similar with the additional edges that process the responses of the Responder.

tificate or public key, 3) key exchange request/response 4) hash of Responder's certificate (if mutual authentication) or public key, and 5) finish request/response messages. For the

preshared private keys case, items 2 and 4 are not included. Note that the transcript only includes the already issued and the current message. For example, when the Responder signs the transcript in the key exchange response it will only include up to item 3.

In our models, we store the messages of the transcript using multisets. In TAMARIN's syntax, + denotes multiset union. We initialize two variables, respectively for the VCA phase and handshake sub-phase, and update their content on every new message exchange. To help the tool's reasoning, we also prove helper lemmas to show the consistency of the transcript structure in these variables, like in the following:

```
\forall ke transcript i. KETranscriptR(ke transcript)@i
\Rightarrow (\exists m1 \ m2 \ m3 \ m4.
     ke_transcript = < 'Get_Key_Exchange', m1 >
          + < 'Key_Exchange_Resp', m2 >
          + < 'Finish', m3 > + < 'Finish Resp', m4 >)
```

The lemma states that all KETranscriptR labels at time i containing the transcript of the key exchange ke_transcript, will have a transcript with the defined structure. Transcripts are heavily used in the protocol, not only to be verified and sent to their partners, but also to derive the session keys and the authentication keys for the transcripts themselves as we will see next.

Session key derivation During the key exchange the parties need to derive two keys: a) the finished-keys, used for authenticating the transcript, and b) the encryption/decryption keys, used to send encrypted data during the application phase. Starting from the shared secret, which can be a Diffie-Hellman output or a preshared symmetric key, both parties derive role-oriented secrets by incorporating the transcripts and pre-determined strings. This mean that the parties derive their own key to encrypt and their partner's key to decrypt the messages. The same is applied for the finished key.

The mechanism uses an HMAC and an HKDF function to expand and derive keys, as defined respectively in [36] and [37]. However, in the protocol, the parties decide the hash algorithm to instantiate these functions during the VCA phase. In TAMARIN, we defined two functions symbols to model the same functionality. In Figure 5 we can see how the entire key derivation is performed by the Requester.

3.5 **Application Data sub-phase**

The application data phase starts at the end of the key agreement, as shown in Figure 3b. At this point in the protocol, the parties are no longer restricted to their roles as Requester and Responder. In fact, either of them can send and receive messages. To capture this, we modeled two rules Send_Message and Receive Message. In the first, the sender encrypt a fresh payload using their encryption key and sends it in the network. In the latter, the receiver decrypts the cipher text using their decryption key.

At any point during the session, the parties can update their own keys or all keys of the session. This includes several back and forth between the parties, either in their normal flow or in an encapsulated way (for the Responder). To model this mechanism we had to abstract the request and verify in the same step. This was due to the large state the protocol has accumulated at this point in the protocol, which makes it difficult to reason about the key secrecy. In total we used 6 rules to model the back and forth of the messages and a restriction to deprecate the old session key.

In the end, the Requester can send a END_SESSION to finish the application data and remove all secrets from the memory. Once the partner processes the request, they send an acknowledge to end the session and will no longer send or update in this session. On processing the response the Requester performs the same operations.

Threat Models

Attacker-controlled Network The attacker in our models has full control over the network. We use the built-in Dolev-Yao attacker of TAMARIN, which can inject, modify and drop any messages in the network.

Malicious Certificates The attacker can register a malicious certificate for any honest device. For example, the attacker can abuse the Certificate Authority to sign for a victim device a private-public key pair that are known to the attacker. We modeled this with a rule that takes as input the Certificate Authority state, !RootCA (key, pk (key)) with private key key, an attacker provided private key ltkbad, and the identifier of the victim's device idhonest and outputs a correct certificate cert in the network, $cert = sign(\langle id_{honest}, pk(ltk_{bad}) \rangle, key)$. We question whether such an attacker can break the authentication guarantees in the certificate mode of the key agreement.

In the other key agreements, with preshared public and symmetric keys, we assume secret keys are not compromised.

Compromised Session key We also run our models against another attacker that compromises the session keys of the parties. To model this behavior, we add a rule that takes as input the session state of one of the parties and leaks to the network the session key. As before, the attacker also has the full power of the built-in attacker. Under this threat model, we aim to prove the key secrecy and forward secrecy of a session.

Formal Analysis using Tamarin

We now turn to formalizing and proving the security properties of the described SPDM components in the previous section. Our analysis is expanded across four models: a) the device attestation, b) the key exchange with certificates, c) key exchange with preshared public keys, and d) key exchange

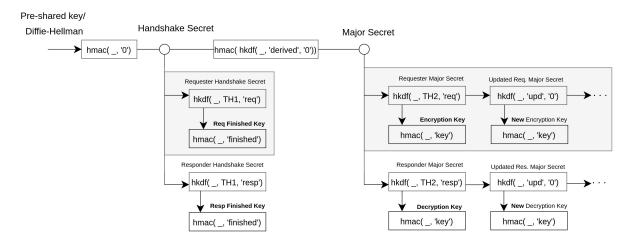


Figure 5: Derivation of finished key, session keys and update of message keys for Requester, symmetrically for the Responder. The _ is a placeholder for the input secret in the function, e.g., the handshake secret is calculated as $hmac(key_{preshared}, '0')$ in the preshared key setting. For the certificate model, transcript TH_1 and TH_2 are defined as follows: $TH_1 = T_{VCA} \parallel h(cert_{Resp}) \parallel T_{KeyExchange}$, and $TH_2 = T_{VCA} \parallel h(cert_{Resp}) \parallel T_{KeyExchange} \parallel h(cert_{Resp}) \parallel T_{Finish}$. See Appendix A for more details on transcripts.

with preshared symmetric keys. In these models, we prove the following guarantees:

- Unilateral Responder Authentication
- · Measurements Integrity and Authentication
- Mutual Authentication
- · Secrecy of handshake key
- Forward secrecy (in restricted model)

In this section we focus on these properties before discussing our wider observations in Section 5.

4.1 Unilateral Responder Authentication

The main authentication property of SPDM is authentication of the Responder by the Requester; by default, this is unilateral authentication: only the Requester obtains a guarantee. This guarantee can be obtained in two distinct ways:

- 1. Responder Authentication with Public Key Cryptography and Certificates *before* a key exchange, or
- 2. Responder Authentication with Public Key Cryptography and Certificates *during* a key exchange (if mutual authentication is disabled)

We base our formalizations of authentication on the work by Lowe [41], which states that if a party A in some role $role_A$ executes a protocol run with partner B and agrees on some data ds, then there must be a party B in the role of the partner $role_B$ running the protocol and agreeing on the data ds.

In the context of SPDM and public keys, the identity of a party is by default equated with its public key. Thus, establishing that a Requester is communicating with the intended Responder amounts to verifying that there is thread of the protocol executed by the owner of the public key. Since we also model compromised keys, there exists the possibility that

a Requester tries to authenticate a Responder whose private key is known to the network adversary, who in turn can emulate the responses without really running the protocol. Thus, we specify the authentication property as: for each successful challenge of an Requester, we expect that (i) if the challenged public key belongs to an honest party, (ii) there exists a Responder that owns the expected public key and is running the protocol. Formally this is specified as:

Definition 1 (Responder Authentication 1).

```
\forall \ tid1 \ id1 \ id2 \ pk2 \ ltk2 \ i \ j.

CommitChallenge(tid1,id1,id2,pk2)@i

\land HonestlyGenerated(id2,ltk2,pk2)@j

\Rightarrow (\exists \ tid2 \ t \ . \ t < i \ \land \ \text{RunningChallenge}(tid2,ltk2) \ @t)
```

The formalization of **Responder Authentication 2** during the key exchange is similar but uses action facts from mutual authentication as in Section 4.3.

4.2 Measurements

Another stated goal of SPDM is the integrity and authentication of device measurements. Similarly, to the unilateral responder authentication we prove the following: For a Requester querying for measurements with the public key of an honest Responder (i) the Requester is talking to its intended Responder and (ii) the measurements send by the Responder are also correctly received by the Requester. In TAMARIN the guarantee is specified as follows:

Definition 2 (Measurement Authentication).

```
\forall tid1 id1 id2 pk2 ltk2 sign i j .
CommitMeasurement(tid1,id1,id2,pk2,sign)@i
\land HonestlyGenerated(id2, ltk2, pk2)@j
\Rightarrow (\exists tid2 \ t \ . \ t < i \land RunningMeasurement(tid2, id2, ltk2, sign) @t)
```

We were able to prove this property using 4 additional helper lemmas that guide TAMARIN's proof search.

4.3 **Mutual Authentication**

In our analysis we prove mutual authentication of the three modes of the handshake sub-phase, namely with certificates, preshared public keys and preshared symmetric keys.

Informally, in mutual authentication the parties will verify the identity of each other in both directions and agree on the shared data. To express this in our model, we define the two agents in the roles of the Requester and Responder. Since we want to prove agreement, the data ds includes the entire transcript of the protocol (TH2) together with the exchanged nonces, and the handshake secret. Then, for the commit and running conversation thread of a party we specify two action facts CommitMutAuth and RunningMutAuth. The commit fact is used at the end of the protocol, respectively for the Requester after receiving the FINISH_RSP, (i.e., the last message of the key agreement), and for the Responder after receiving the FINISH request.

Definition 3 (Mutual Authentication 1). We define mutual authentication for models with preshared public keys and certificates as follows, where we require agreement over the used public keys:

```
\forall sid1 tid1 pk1 pk2 secret TH2 role1 id2 ltk2 i j .
CommitMutAuth(sid1,tid1,pk1,pk2,secret,TH2,role1)@i
\land HonestlyGenerated(id2, ltk2, pk2)@j
\Rightarrow (\exists sid2 tid2 role2 t . t < i \land not(role1 = role2) \land
RunningMutAuth(sid2,tid2,pk2,pk1,secret,TH2,role2) @t)
```

Note that for unilateral responder authentication in the certificate setting, the Responder does not commit to any data, as it did not request any certificates if mutual authentication was disabled.

Similarly, we proved a variation of this property, called Mutual Authentication 2, for the preshared symmetric keys models, where we use pre-shared keys instead of public keys in the action facts.

Definition 4 (Mutual Authentication 2). We define mutual authentication for models with preshared symmetric keys as:

```
\forall sid1 tid1 secret TH2 role1 i.
CommitMutAuth(sid1,tid1,secret,TH2,role1)@i
\Rightarrow (\exists sid2 tid2 role2 t . t < i \land not(role1 = role2) \land
RunningMutAuth(sid2,tid2,secret,TH2,role2) @t)
```

4.4 Secrecy of Handshake Key

We want to prove that if a party finishes the key exchange with an honest partner, then the attacker does not know the handshake secret. In this property, we consider both the perspective of the Requester and the Responder.

Definition 5 (Handshake Secrecy). For the Requester, we define handshake secrecy as:

```
\forall sid tid idReg idRes pkRes secret id ltk i j .
SesssionMajorSecretReg(sid,tid,idReg,idRes,pkRes,secret)@i
∧ HonestlyGenerated(id, ltk, pkRes)@j
\Rightarrow \neg(\exists t . \mathsf{K}(secret)@t)
```

This formalizes that for any session sid that the Requester with identifier idReq starts with intended partner idRes, if the public key of the partner pkRes is honestly generated, then the attacker does not learn the handshake secret secret at any timepoint t.

Note this property does not hold for the Responder side in the handshake with certificates, because the Responder might not authenticate their partner. In these cases, the attacker can impersonate a Requester to the Responder and compute the handshake secret. In our model with certificates, we could prove that indeed this property does hold: a counterexample trace exists when the Responder finishes the entire protocol without a Requester. The best case where we can prove secrecy of the Responder's handshake, is when the parties are mutually authenticated.

Forward Secrecy

Forward secrecy, or perfect forward secrecy, is the security guarantee that previous keys in a conversation are secure even when the attacker compromises the parties' keys in the future [9]. A typical way to achieve forward secrecy within a session is by using a key derivation function (KDF) to derive a new key from the old one. Looking at the key update mechanism in SPDM (see Figure 5), one notices the same pattern of how the parties forward their keys within a session, $major_secret_{i+1} = HKDF(major_secret_i, ...)$. This creates a chain of keys where the attacker cannot compute previous keys major_secret; even if the future ones are known, unless they reverse a one-way function.

In TAMARIN we expressed this property that once the Requester idReq updates the current secret from s1 to s2 (s1 and s2 being the role-oriented major secrets) in session sid1, and the attacker knows the previous key s1, but has not compromised their partner idRes, then it must have compromised the Requester before the update.

Definition 6 (Forward Secrecy). In our models, we define

forward secrecy as:

```
\label{eq:sid1} \begin{split} \forall \ \mathit{sid1} \ \ \mathit{idReq} \ \ \mathit{idRes} \ \ \mathit{s1} \ \ \mathit{s2} \ \ \mathit{i.j} \ . \\ \mathsf{OwnKeyUpdate}(\mathit{sid1}, \mathit{idReq}, \mathit{idRes}, \mathit{s1}, \mathit{s2} \ , \ldots) @ i \ \land \ \mathsf{K}(\mathit{s1}) @ j \\ \land \ \neg (\exists \ \mathit{sid2} \ k \ . \ \mathsf{CompromiseParty}(\mathit{sid2}, \mathit{idReq}, \mathit{idRes}, \ldots) @ k) \\ \Rightarrow \ (\exists \ \mathit{t} \ . \ \mathsf{CompromiseParty}(\mathit{sid1}, \mathit{idReq}, \mathit{idRes}, \ldots) @ t \ \land \ t < i) \ ) \end{split}
```

When trying to obtain the proof for this property, the memory of the machine was not enough, and TAMARIN's interface could not process the protocol's graphs. Once we restricted the parties to execute transitions within a session only once, and provided the tool with a helper lemma and script to guide the proof search, we could prove the guarantee.

4.6 Analysis Summary

In Table 1 we summarize the main security guarantees that we proved in our models. TAMARIN automatically proves all guarantees in this section and their helper lemmas, with the exception of the complex forward secrecy guarantee whose proof search we guided with a script. In addition, TAMARIN automatically proved 54 sanity lemmas in total, showing that our models execute correctly and capture the intended protocol flow.

We ran our models on an Intel(R) Xeon(R) CPU E5-4650L 2.60GHz machine with 756GB of RAM, and 4 threads per TAMARIN call. The execution time per property proven spans from 5s (PSK model, handshake secrecy) to 3m28s (certificate model, handshake secrecy). The execution time per property proven spans from 3s (Device Attestation, responder authentication) to 4m09s (certificate model, handshake secrecy).

5 Results and Discussion

In the preceding, we have focused on the properties we could formally prove, and thus Table 1 contains positive results of properties that hold within our formal model. However, our modeling and analysis did yield several other observations.

5.1 Potential design pitfalls

While our analysis suggests that SPDM achieves its main design goals for basic threat models, we note that the current design still has some design pitfalls, which we hope can be resolved in future versions.

Session ID size and optional responder nonce in PSK mode

Under some circumstances, the replay protection in the protocol becomes entirely dependent on the uniqueness of the session ID. The size of the ID share of each party is two bytes, which is cryptographically insufficient to prevent replays; there exist practical attacks that exploit such small ranges.

For example, the Responder nonce is optional. This is particularly relevant for the PSK mode: if the responder provides

no nonce during a PSK mode session, the initial messages could be replayed in the future by an attacker to a session that uses the same session ID (due to the small range) to trigger a session with the same session keys. This can have two consequences: (a) the Responder can mistakenly assume there is a recent Requester request, and (b) if a specific session key is compromised (e.g. through data loss or cryptanalysis), this can be used together with the reply to impersonate the Requester indefinitely to the Responder. We recommend requiring the Responder nonce in this case or at least documenting the security consequences of omitting it.

Device reset may lead to counter reuse Instead of random nonces, SPDM allows the use of counters at certain phases of the protocol. The standard explicitly lists that (a) counters should not be repeated or reset during the lifetime of a device, and (b) devices can be reset, which typically leads to loss of all volatile state on the device. In practice these claims might be at odds or unrealistic unless counters are stored in nonvolatile memory. It seems prudent to reduce the dependence on counter uniqueness.

No restrictions on vendor-defined request/response For flexibility, the standard explicitly allows for vendor-defined request/response definitions with very few restrictions. If vendor-defined mechanisms can reuse long-term or ephemeral secrets from the protocol, they can break the security guarantees of the core design. We recommend these are disallowed from reusing secrets from the protocol, and instead are just handled as requests over the standard data transfer managed by the SPDM core.

Authentication of keys versus device authentication Currently, all authentication essentially authenticates keys, not devices or their identifiers. Notably, while in the future SPDM seems to aim for binding to hardware object identifiers (OID), there is currently no mechanism that can check that OID identifiers are bound to keys, nor are OID identifiers included in transcripts or confirmations. The standard suggests to include OID identifiers in certificates, which would effectively lift them into transcripts, but only for the public key modes. This leaves the PSK mode unsolved, notably in the case that PSKs are shared among more than two devices. We recommend explicitly including OIDs in the transcripts.

No default deny-all for remotely setting certificates The standard includes a feature to remotely set trusted certifications for parties. This feature has the potential to be misused and violate all security goals. It seems prudent to require a default policy that this feature cannot be used, and must require authentication and specific access policies.

Model	Notes	Property	Result	Runtime (s)
Device Attestation		Responder Authentication 1	√	3
		Measurement Authentication	✓	6
Certificates		Responder Authentication 2	✓	53
		Mutual Authentication 1	✓	91
		Handshake Secrecy	✓	249
Preshared Public Keys		Mutual Authentication 1	✓	33
		Handshake Secrecy	✓	18
	Restricted Model	Forward Secrecy	✓	38
Preshared Symmetric Keys		Mutual Authentication 2	√	13
		Handshake Secrecy	✓	10

Table 1: Summary of formal analysis results in TAMARIN. The listed properties and their helper lemmas are proven automatically, except for Forward Secrecy which required us to guide the proof search with a script. The runtime shows the time it takes for the tool to prove the main property.

Setting certificates From the specification we do not find any restriction on which Requester devices are allowed to provision which certificates to which Responder. It only states that it should be performed in a secure environment.

Specification [26], Section 10.25.2:

For Slot 0 provisioning, the Requester should issue SET_CERTIFICATE only in a trusted environment (such as a secure manufacturing environment). For slots 1-7, if the provisioning happens in a trusted environment, the Requester should issue SET CERTIFICATE inside a secure

There may be a connection to the GET CSR request code, which allows the Requester to request a certificate signing request (CSR) from the Responder.

Specification [26], Section 10.25.1:

The resulting CSR contained in a successful CSR response will have to be signed by an appropriate Certificate Authority. The details of the Public Key Infrastructure used to verify and sign the CSR, and make the final certificate available for provisioning are outside the scope of this specification.

Thus, the standard currently does not seem to specify whether a CSR is needed to set a certificate (or to which extent the CSR is verified), or if those two requests are independent.

5.2 **Further observations**

Previous responder authentication does not necessarily strengthen device attestation guarantees The specification suggests that it could be interesting to authenticate the Responder before requesting its measurements.

Specification [26], Section 10.11, line 407:

Because issuing GET_MEASUREMENTS clears the M1/M2 message transcript, it is recommended that a Requester does not send this message until it has received at least one successful CHALLENGE_AUTH response message from the Responder. This ensures that the information in message pairs GET_DIGESTS / DIGESTS and GET_CERTIFICATES / CERTIFICATES has been authenticated at least once.

However, in our threat models we could not find any need for this, as proofs about measurement integrity and its authentication do not seem to depend on a previous Responder authentication. Notably, prior authentication still allows attestation without integrity protection.

5.3 **Modelling Lessons**

As modeling large-scale protocols comes with several pitfalls and challenges on the modelers side, we elaborate on the lessons learned and provide insight for future work in protocol verification.

Challenges During this work, one of the difficulties we faced was correctly understanding and extracting the protocol's state machines, from almost 200 pages of natural language specification, which had several unspecified requests and responses. In addition, changing versions of the protocol, message flows left to be specified by vendors, and an incomplete implementation library complicated the modelling effort. To overcome ambiguity we cross-checked between specification and implementation, as well as requested feedback from people involved in SPDM from Intel. However, the functionalities left to vendors to specify where not included in our models (see Section 5.5). Lastly, while modeling the protocol modes, we reached a point where TAMARIN could not process the large state of the protocol. Hence, we could not reason about all modes in one model, or gain insight from the

user-interface on how to guide the tool in proving properties without restrictions.

Effort Modelling the protocol and carefully checking their adherence to the specification and the extracted state machines was done in several iterations. This process took several months (roughly 6-7 person month) of work by extracting details and cross checking between the specification and the implementation. The resulting TAMARIN models range between ~ 1000 and ~ 1800 LoC.

Takeaways We documented our models and the transitions captured in TAMARIN, and their exact relations to the state machines that we built. We hope our models, comments, and state machines can aid researchers in understanding the underlying mechanisms of the protocol and thus encourage future work. We recommend to build detailed state machines of the protocol before starting to formally model in TAMARIN: in our experience it makes the debugging process faster and leaves less room for errors. Specifying the state the parties maintain and how it is updated as the protocol progresses helped us to keep up with the quick development pace.

5.4 Feedback

Since the start of the project we have been in contact with people involved in SPDM from Intel. Unlike IETF, the official DMTF feedback route is not suitable for academic research teams, and is tailored for large companies or universities becoming full-fledged DMTF partners, involving declarations of being authorized to speak on behalf of an institution, and copyright waivers. Instead, by contacting people directly with our report, we have received positive feedback and have been invited to present our findings to the SPDM working group.

5.5 Limitations and Future Work

Analaysis of full SPDM composition To analyze SPDM at the desired level of detail, we had to split all possible flows into four separate models. Ideally, we would verify all security properties on the complete model, which would reveal any cross-protocol attacks between the sub-protocols. At the moment this seems beyond reach of any existing methodology and would require advances in verification methods.

Missing Functionality As already discussed Section 5, we did not model all possible functionalities of SPDM. While some parts of SPDM's functionality lie outside the scope of the symbolic model, e.g. sending messages in chunks, others are still underspecified. See full version [15], Appendix B for all request and response codes that were not included in our current models.

Cryptographic Primitives We used standard symbolic models of the cryptographic primitives, i.e., the classical Dolev-Yao modeling of primitives. Recently, effort was put into making the models of cryptographic primitives (e.g. a signature scheme) much more fine-grained, and capable of reflecting properties of the concrete instantiations (e.g. the IETF version of Ed25519) [12,33]. SPDM uses digital signatures, AEAD, and hashes in multiple phases of the protocol. We experimented with an over-approximation model where we used broken cryptographic primitives (e.g. information leaking hashes, signatures that are verified by anything), we could observe that authentication properties (like measurement integrity) break. This seems natural and used this model as a sanity check. Nevertheless, downgrade attacks are a real risk, and have been shown on older versions of TLS, forcing the honest participants to use cryptography that modern attackers can break. While this model was a first step to model downgrade attacks, we leave a detailed downgrade analysis as future work.

Propagating improvements to the standard In contrast to IETF's more open development, DMTF's traditional reporting routes are more focused on industry and university partner programs rather than individual research teams. However, based on our detailed analysis, we are now in discussion with the DMTF SPDM working group members to see which changes could be feasible integrated at this point of the standard's development.

6 Conclusion

DMTF's SPDM is a complex protocol that uses TLS 1.3-like elements, but in a sufficiently different way that it does not automatically inherit any of the guarantees proven for TLS 1.3. For a protocol with such a wide industry support, it has seen surprisingly little security analysis.

We performed the first in-depth analysis of this protocol, proving the core properties of the protocol in a symbolic model that pushes the limits of what is possible with current tools like TAMARIN. Our models include all main modes, and various possible security guarantees; we thus proved the absence of a substantial class of attacks. Beyond our observations and suggestions, we expect that a computational analysis of the actual transmission layer would yield further insights.

Acknowledgements

We are grateful to Justine Sauvage for contributions to the early stages of the SPDM models, fruitful discussions, and valuable feedback.

References

- [1] Ghada Arfaoui, Xavier Bultel, Pierre-Alain Fouque, Adina Nedelcu, and Cristina Onete. The privacy of the TLS 1.3 protocol. Proc. Priv. Enhancing Technol., 2019.
- [2] David Basin, Cas Cremers, Jannik Dreier, Simon Meier, Ralf Sasse, and Benedikt Schmidt. Documentation of the Tamarin Prover, 2022. https://tamarin-prover. github.io/#documentation.
- [3] David Basin, Jannik Dreier, Lucca Hirschi, Saša Radomirovic, Ralf Sasse, and Vincent Stettler. A formal analysis of 5G authentication. In ACM CCS, 2018.
- [4] David Basin, Ralf Sasse, and Jorge Toro-Pozo. The EMV standard: Break, fix, verify. In IEEE Symposium on Security and Privacy (SP), 2021.
- [5] Mihir Bellare and Björn Tackmann. The multi-user security of authenticated encryption: AES-GCM in TLS 1.3. In CRYPTO, 2016.
- [6] Karthikeyan Bhargavan, Christina Brzuska, Cédric Fournet, Matthew Green, Markulf Kohlweiss, and Santiago Zanella Béguelin. Downgrade Resilience in Key-Exchange Protocols. In IEEE Symposium on Security and Privacy (SP), 2016.
- [7] Karthikeyan Bhargavan, Cédric Fournet, and Markulf Kohlweiss. miTLS: Verifying Protocol Implementations against Real-World Attacks. IEEE Secur. Priv., 14, 2016.
- [8] Bruno Blanchet. Composition theorems for CryptoVerif and application to TLS 1.3. In CSF, 2018.
- [9] Colin Boyd, Anish Mathuria, and Douglas Stebila. Protocols for authentication and key establishment. 2020.
- [10] Jacqueline Brendel, Marc Fischlin, and Felix Günther. Breakdown Resilience of Key Exchange Protocols: NewHope, TLS 1.3, and Hybrids. In ESORICS, 2019.
- [11] Chris Brzuska, Antoine Delignat-Lavaud, Christoph Egger, Cédric Fournet, Konrad Kohbrok, and Markulf Kohlweiss. Key-schedule security for the TLS 1.3 standard. IACR Cryptol. ePrint Arch., 2021.
- [12] Vincent Cheval, Cas Cremers, Alexander Dax, Lucca Hirschi, Charlie Jacomme, and Steve Kremer. Hash gone bad: Automated discovery of protocol attacks that exploit hash function weaknesses. Cryptology ePrint Archive, Paper 2022/1314, 2022. https://eprint. iacr.org/2022/1314.
- [13] Ştefan Ciobâcă and Véronique Cortier. Protocol composition for arbitrary primitives. In CSF, 2010.

- [14] David Cooper, Stefan Santesson, Stephen Farrell, Sharon Boeyen, Russell Housley, and William Polk. Internet X. 509 public key infrastructure certificate and certificate revocation list (CRL) profile. Technical report, 2008.
- [15] Cas Cremers, Alexander Dax, and Aurora Naska. Formal analysis of spdm: Security protocol and data model version 1.2. Cryptology ePrint Archive, Paper 2022/1724, 2022.
- [16] Cas Cremers, Alexander Dax, and Aurora Naska. Tamarin models and analysis scripts to reproduce the results in this paper, 2022. https://github.com/ AnalysisSPDM/FormalModel.
- [17] Cas Cremers and Martin Dehnel-Wild. Componentbased formal analysis of 5G-AKA: Channel assumptions and session confusion. 2019.
- [18] Cas Cremers, Marko Horvat, Jonathan Hoyland, Sam Scott, and Thyla van der Merwe. A comprehensive symbolic analysis of TLS 1.3. In Proceedings of the 2017 ACM SIGSAC Conference on Computer and Communications Security, 2017.
- [19] Cas Cremers, Marko Horvat, Sam Scott, and Thyla van der Merwe. Automated analysis and verification of TLS 1.3: 0-RTT, resumption and delayed authentication. In IEEE Symposium on Security and Privacy (SP), 2016.
- [20] Cas Cremers, Benjamin Kiesl, and Niklas Medinger. A Formal Analysis of IEEE 802.11's WPA2: Countering the Kracks Caused by Cracking the Counters. In 29th USENIX Security Symposium, 2020.
- [21] CXL. Compute Express Link homepage, 2022. https: //computeexpresslink.org/.
- [22] Hannah Davis, Denis Diemert, Felix Günther, and Tibor Jager. On the concrete security of TLS 1.3 PSK mode. In EUROCRYPT, 2022.
- [23] Denis Diemert and Tibor Jager. On the tight security of TLS 1.3: Theoretically sound cryptographic parameters for real-world deployments. J. Cryptol., 34, 2021.
- [24] DMTF. DMTF website. https://www.dmtf.org/. accessed: 2022-10-09.
- [25] DMTF. DSP2058: Security Protocol and Data Model (SPDM) Architecture White Paper, Version 1.2.0. https://www.dmtf.org/sites/default/files/ standards/documents/DSP2058 1.2.0.pdf, Oct 2022. accessed: 2022-10-09.
- [26] DMTF. DSP2058: Security Protocol and Data Specification, Version Model (SPDM) 1.2.1.

- https://www.dmtf.org/sites/default/files/standards/documents/DSP0274_1.2.1.pdf, Jur 2022. accessed: 2022-10-09.
- [27] Benjamin Dowling, Marc Fischlin, Felix Günther, and Douglas Stebila. A cryptographic analysis of the TLS 1.3 handshake protocol candidates. In *ACM CCS*, 2015.
- [28] Benjamin Dowling, Marc Fischlin, Felix Günther, and Douglas Stebila. A cryptographic analysis of the TLS 1.3 handshake protocol. *J. Cryptol.*, 34, 2021.
- [29] Marc Fischlin and Felix Günther. Replay attacks on zero round-trip time: The case of the TLS 1.3 handshake candidates. In *IEEE EuroS&P*, 2017.
- [30] Marc Fischlin, Felix Günther, Benedikt Schmidt, and Bogdan Warinschi. Key confirmation in key exchange: A formal treatment and implications for TLS 1.3. In IEEE Symposium on Security and Privacy (SP), 2016.
- [31] Sébastien Gondron and Sebastian Mödersheim. Vertical composition and sound payload abstraction for stateful protocols. In *CSF*, 2021.
- [32] Andreas V. Hess, Sebastian Alexander Mödersheim, and Achim D. Brucker. Stateful protocol composition. In *ESORICS*, 2018.
- [33] Dennis Jackson, Cas Cremers, Katriel Cohn-Gordon, and Ralf Sasse. Seems legit: Automated analysis of subtle attacks on protocols that use signatures. In *ACM CCS*, 2019.
- [34] Tibor Jager, Jörg Schwenk, and Juraj Somorovsky. On the security of TLS 1.3 and QUIC against weaknesses in PKCS#1 v1.5 encryption. In *ACM CCS*, 2015.
- [35] Hugo Krawczyk. A unilateral-to-mutual authentication compiler for key exchange (with applications to client authentication in TLS 1.3). In *ACM CCS*, 2016.
- [36] Hugo Krawczyk, Mihir Bellare, and Ran Canetti. HMAC: Keyed-hashing for message authentication. Technical report, 1997.
- [37] Hugo Krawczyk and Pasi Eronen. HMAC-based extractand-expand key derivation function (HKDF). Technical report, 2010.
- [38] Hugo Krawczyk and Hoeteck Wee. The OPTLS protocol and TLS 1.3. *IACR Cryptol. ePrint Arch.*, 2015.
- [39] Xiao Lan, Jing Xu, Zhen-Feng Zhang, and Wen-Tao Zhu. Investigating the multi-ciphersuite and backwards-compatibility security of the upcoming TLS 1.3. *IEEE Trans. Dependable Secur. Comput.*, 16, 2019.

- [40] Xinyu Li, Jing Xu, Zhenfeng Zhang, Dengguo Feng, and Honggang Hu. Multiple handshakes security of TLS 1.3 candidates. In *IEEE Symposium on Security and Privacy (SP)*, 2016.
- [41] Gavin Lowe. A hierarchy of authentication specifications. In *CSFW*, 1997.
- [42] Simon Meier, Benedikt Schmidt, Cas Cremers, and David Basin. The TAMARIN prover for the symbolic analysis of security protocols. In *International conference on Computer Aided Verification (CAV)*, 2013.
- [43] MIPI. MIPI homepage, 2022. https://www.mipi.org/.
- [44] M. Nystrom and B. Kaliski. RFC 2986: PKCS #10: Certification Request Syntax Specification Version 1.7, 2000. https://www.rfc-editor.org/rfc/rfc2986 (accessed: 2022-10-09).
- [45] Kenneth G. Paterson and Thyla van der Merwe. Reactive and proactive standardisation of TLS. In *SSR*, 2016.
- [46] PCI-SIG. PCI-SIG homepage, 2022. https://pcisig.com/.
- [47] Scott Phuong. End-to-End Infrastucture Security: Security Protocol and Data Model. https://www.dmtf.org/sites/default/files/SPDM_1.0_Keynote_APTS.pdf, 2019. accessed: 2022-10-09.
- [48] E. Rescorla. RFC 8446: The Transport Layer Security (TLS) Protocol Version 1.3, August 2018. https://tools.ietf.org/html/rfc8446 (accessed: 2022-10-09).
- [49] TCG. Trusted Computing Group homepage, 2022. https://trustedcomputinggroup.org/.
- [50] Jiewen Yao, Krystian Matusiewicz, and Vincent Zimmer. Post Quantum Design in SPDM for Device Authentication and Key Establishment. *Cryptography*, 6, 2022.

A Transcripts

Transcripts for Challenge For the challenge transcript the following traces are possible:

- 1. GET_VERSION, GET_CAPABILITIES, NEGOTIATE_ALGORITHMS, GET_DIGESTS, GET_CERTIFICATE, CHALLENGE
- 2. GET_VERSION, GET_CAPABILITIES, NEGOTIATE_ALGORITHMS, GET_DIGESTS, CHALLENGE

- 3. GET VERSION, GET CAPABILITIES, NEGOTIATE_ALGORITHMS, GET_CERTIFICATE, CHALLENGE
- 4. GET_VERSION, GET_CAPABILITIES, NEGOTIATE ALGORITHMS, CHALLENGE
- 5. GET VERSION, GET CAPABILITIES, NEGOTIATE_ALGORITHMS, CHALLENGE
- 6. GET_DIGESTS, GET_CERTIFICATE, CHALLENGE (if stored VCA)
- 7. GET_DIGESTS, CHALLENGE (if stored VCA and cached previous certificate)
- 8. GET_CERTIFICATE, CHALLENGE (if stored VCA and cached previous certificate)
- 9. CHALLENGE (if stored VCA and cached previous certificate)

Transcripts for Measurement The transcript for measurements is as follows:

VCA, GET MEASUREMENTS.*, MEASUREMENTS.*

Transcripts during Key Agreement A.1

Transcript for HMAC in Preshared Symmetric Keys In the preshared symmetric leys, the parties do not include the digest of the certificates or public keys. In addition, some of the requests in the VCA phase may also not be issued. The transcript can be read as the sequence from the start until the current message to be sent, e.g. to authenticate the transcript in the PSK_EXCHANGE_RSP, the Responder will include all the values of the request to be issued itself, except the HMAC field called ResponderVerifyData. From the specifications, the transcript is defined as:

- GET VERSION.*
- VERSION.*
- GET CAPABILITIES.* (if issued)
- CAPABILITIES.* (if issued)
- NEGOTIATE ALGORITHMS.* (if issued)
- ALGORITHMS.* (if issued)
- PSK EXCHANGE.*
- PSK_EXCHANGE_RSP.* (- ResponderVerifyData)
- PSK FINISH.* (- RequestorVerifyData)

Transcript for HMAC in Key Exchange In key exchange the parties send the HMAC of the transcript during all messages except the KEY_EXCHANGE request. In all cases, the transcript includes VCA, the available certificates, and the session handshake messages up to and including the current one. In the following we show the message sequences:

- Hash of the Responder certificate or provisioned public key

- KEY EXCHANGE.*
- KEY_EXCHANGE_RSP.* (transcript for Key Exchange
- (Hash of the Requester certificate or provisioned public keys) (if mutual authentication)
- FINISH.* (transcript for Finish Request)
- FINISH RSP. Headers (transcript for Finish Response)

Transcript for Signature in Key Exchange The signature appended in in the KEY EXCHANGE RSP and FINISH messages, is computed by signing a pre-defined transcript with the private key of the device's certificate. The transcript to be signed is the concatenation of the message sequence:

- VCA
- Hash of the Responder certificate/public key
- KEY EXCHANGE.*
- KEY_EXCHANGE_RSP.* (transcript for Key Exchange Response, except the Signature and HMAC field)
- (Hash of the Requester certificate/public key) (if mutual authentication)
- FINISH. Headers (transcript for Finish Request)

Transcript for Key Derivation To compute session secrets, the parties also include the key agreement transcript in the key derivation function. In the protocol we need to define two transcripts: a) TH1-to derive role-directed secrets in the handshake phase, and b) TH2-to derive session secrets.

Transcript TH1 for Key-Exchange (and Preshared Keys):

- VCA
- Hash of the Responder certificate
- KEY EXCHANGE.*
- KEY_EXCHANGE_RSP.* (- ResponderVerifyData)

Transcript TH1 for Preshared Symmetric Keys:

- VCA
- PSK EXCHANGE.*
- PSK_EXCHANGE_RSP.* (- ResponderVerifyData)

Transcript for TH2 for Key-Exchange:

- VCA
- Hash of the Responder certificate/public key
- KEY EXCHANGE.*
- KEY EXCHANGE RSP.* (- ResponderVerifyData)
- (Hash of the Requester certificate/public key) (if mutual authentication)
- FINISH.*
- FINISH RSP.*

Transcript for TH2 for Preshared Symmetric Keys:

- VCA
- PSK_EXCHANGE.*
- PSK_EXCHANGE_RSP.* (- ResponderVerifyData)
- *PSK_FINISH*.* (if issued)
- PSK_FINISH_RSP.* (if issued)